AVANTE® garage doors

NEW ALUMINUM AND GLASS CONSTRUCTION - MODEL AX



America's Favorite Garage Doors®





STYLE AND CONSTRUCTION



Frame Detail



- Aluminum frame provides a virtually maintenance-free, long-lasting door.
- Many glass and panel options available.
- Section joint seal helps keep out air and water.
- Heavy-duty steel ball bearing rollers with nylon tires provide quiet operation.

*Doors wider that 14' include built-in reinforcing fin. Standard doors 12' and under do not use built-in reinforcing fin. Usage on widths 12'2" to 14' depend upon glass weight. WINDCODE® doors may vary. Contact your Clopay Dealer for details.

FRAME/SOLID PANEL COLOR OPTIONS



CUSTOM PAINT OPTIONS

Custom colors make Avante® garage doors personal. Choose a Color Blast® finish or RAL Powder Coating to create the perfect door. The only limit is your imagination! See your Clopay Dealer for details.





The NEW Avante® garage doors are designed with architects, contractors and homeowners in mind. With a more balanced look, crisp lines and a section seal, the new doors look and perform better. These doors are the perfect choice to modernize any home; transforming not only garages, they can also be used as an indoor loft partition or as versatile solarium doors. Many glass options are available to control the degree of light transmission and privacy.

GLASS/PANEL OPTIONS



Clear Glass*







LIMITED

5 Y R

WARRANT



Black Laminate Glass

White Acrylic



WARRANTIES

LIMITED

3 Y R

WARRANTY







Mirrored Glass*



Clear Acrylic

Obscure Glass*



Bronze Polygal



Clear Anodized (Color-matched to frame)



Glass available in single pane or insulated (except laminated and mirrored).

Glass/acrylic panels may be combined with aluminum panels. Custom glass and colors available.

*Glass is tempered.

Acrylic windows require special cleaning. Never use products that contain ammonia or petroleum products to clean acrylic. Please visit www.clopaydoor.com/acrylic for complete details.

See your Clopay Dealer for details. Or for more information scan the code below.



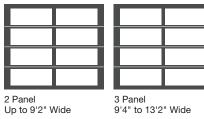



Doors available to meet many regional wind load requirements.

WINDCODE® doors over 16' wide may have reinforcement hardware that shows through the glass panels of the door.

PANEL CONFIGURATIONS (Examples of common sizes shown below)

6'6" TO 7'0" HIGH DOORS






Up to 9'2" Wide

7'3" TO 8'0" HIGH DOORS



3 Panel



5 Panel 16'4" to 20'0" Wide

2 Panel Up to 9'2" Wide

9'4" to 13'2" Wide

4 Panel 13'4" to 16'2" Wide

13'4" to 16'2" Wide

5 Panel 16'4" to 20'0" Wide





Visit clopaydoor.com or call 1-800-2CLOPAY (225-6729) for more information on Clopay, America's Favorite Garage Doors.



© 2020 Clopay Corporation. All rights reserved. RSDR-AVANTEAXSS-19_REV1120

